

PRRX1 Monoclonal Antibody (OTI1E10)

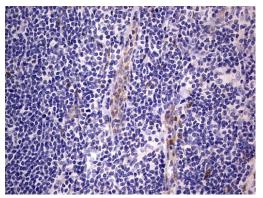
Product Details	
Size	100 μL
Species Reactivity	Human
Host/Isotype	Mouse / IgG1
Class	Monoclonal
Туре	Antibody
Clone	OTI1E10
Conjugate	Unconjugated
Immunogen	Full length human recombinant protein of PRRX1 produced in E.coli
Form	Liquid
Concentration	1 mg/mL
Purification	Affinity Chromatography
Storage buffer	PBS, pH 7.3, with 1% BSA, 50% glycerol
Contains	0.02% sodium azide
Storage conditions	-20° C, Avoid Freeze/Thaw Cycles
RRID	AB_2725122

Applications	Tested Dilution	Publications
Western Blot (WB)	1:2,000	-
Immunohistochemistry (Paraffin) (IHC (P))	1:150	0 Publication

Product Images For PRRX1 Monoclonal Antibody (OTI1E10)


E-cadherin Vimentin

β-actin



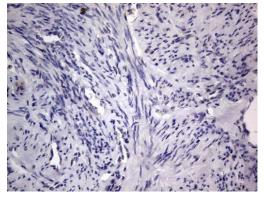
PRRX1 Antibody (MA5-26580) in IHC (P)

Immunohistochemistry was performed on paraffin-embedded human lymphoma tissue. To expose target proteins, 1 mM EDTA in 10mM Tris, pH8.5, 120°C for 3min was used. Following antigen retrieval, tissues were probed with a PRRX1 monoclonal antibody (Product # MA5-26580).



PRRX1 Antibody (MA5-26580) in WB

Western blot analysis of PRRX1 in BGC823 and SGC7901 cells. Samples were separated by SDS-PAGE and probed with PRRX1 (Product # MA5-26580) monoclonal antibody.



PRRX1 Antibody (MA5-26580) in IHC (P)

Immunohistochemistry was performed on paraffin-embedded adenocarcinoma of human endometrium tissue. To expose target proteins, 1 mM EDTA in 10mM Tris, pH8.5, 120°C for 3min was used. Following antigen retrieval, tissues were probed with a PRRX1 monoclonal antibody (Product # MA5-26580).

View more figures on thermofisher.cn

For Research Use Only, Not for use in diagnostic procedures. Not for resale without express authorization, Products are warranted to operate or perform substantially in conformance with published Product specifications in effect at the time of sale, as set forth in the Production documentation specifications and/or accompanying package interests ("Documentation", No claim of suitability for use in applications regulated by FDA is made. The warranty provided herein is valid only when used by properly trained individusus. Unless otherwise set in the Documentation, this warranty provided herein is valid only when used by properly trained individusus. Unless otherwise set in the product is subjected to normal, proper and intended usage. This warranty does not extend to anyone other than the Buyer. Any model or sample furnished to Buyer is merely illustrative of the general type and quality of goods and does not represent that any Product will conform to such model or sample. NO OTHER WARRANTIES, EXPRESS OR IMPLED, ARE GRANTED INCLUDING WITHOUT LIMITATION, IMPLIED WARRANTIES OF MERCHANTABILITY, FITNESS FOR ANY PARTICULAR PURPOSE, CR NON INFRINGEMENT.

BUYER'S EXCLUSIVE REMEDY FOR NON-CORNORNING PRODUCTS DURING THE WARRANTY PERIOD IS LIMITED TO REPAIR, REPLACE OR REFUND FOR REPOUND FOR PRODUCTS, AS THE RESULT OF (I) ACCIDENT, DISASTER OR EVENT OF FORCE MAJEURE, (II) MISUSE, FAULT OR NEGLIGENCE OF OR BY BUYER, (III) USE OF THE PRODUCTS IN A MANNER FOR WHICH THEY WERE NOT DESIGNED, OR (IV) IMPROPER STORAGE AND HANDLING OF THE PRODUCTS. Unless otherwise expressly stated on the Product or in the documentation accompanying the Product, the Product is intended for research only and is not to be used for any other purpose, including without limitation, unauthorized commercial uses, in vitro diagnostic uses, or vivo or invivo therapeutic uses, or any type of consumption by or application to human or animals.