Performance guarenteed'



PKD1L1 Polyclonal Antibody

Product Details

Size	100 μL	
Species Reactivity	Human	
Host/Isotype	Rabbit / IgG	
Class	Polyclonal	
Туре	Antibody	
Conjugate	Unconjugated	
Immunogen	Recombinant protein corresponding to Human PKD1L1	
Form	Liquid	
Concentration	0.1 mg/mL	
Purification	Antigen affinity chromatography	
Storage buffer	PBS, pH 7.2, with 40% glycerol	
Contains	0.02% sodium azide	
Storage conditions	Store at 4°C short term. For long term storage, store at -20°C, avoiding freeze/thaw cycles.	
RRID	AB_2645594	

Applications	Tested Dilution	Publications
Immunohistochemistry (IHC)	1:50-1:200	-

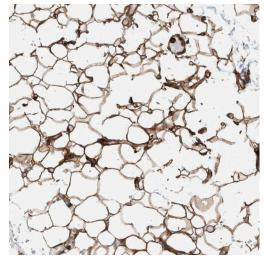
Product Specific Information

Immunogen sequence: HGLEAHTVFS VFCMSGKPDF HYEFSYQIGN TSKHTLYHGR DTQYYFVLPA GEHLDNYKVM VSTEITDGEG SKVQQCTVVV TVLPRYHGND CLGEDLYNSS LKNLSTLQLM GSYTE

Highest antigen sequence identity to the following orthologs: Mouse - 77%, Rat - 77%.

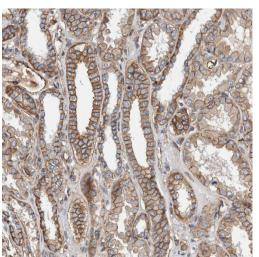
1

Product Images For PKD1L1 Polyclonal Antibody



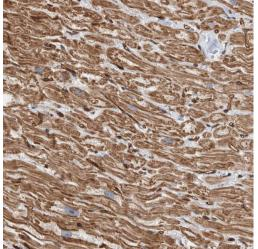
PKD1L1 Antibody (PA5-54588) in IHC

Immunohistochemical staining of PKD1L1 in human adipose tissue using PKD1L1 Polyclonal Antibody (Product # PA5-54588) shows strong membranous positivity in adipocytes.



PKD1L1 Antibody (PA5-54588) in IHC

Immunohistochemical staining of PKD1L1 in human kidney using PKD1L1 Polyclonal Antibody (Product # PA5-54588) shows moderate membranous positivity in cells in tubules.



PKD1L1 Antibody (PA5-54588) in IHC

Immunohistochemical staining of PKD1L1 in human heart using PKD1L1 Polyclonal Antibody (Product # PA5-54588) shows moderate cytoplasmic positivity in cardiomyocytes.

View more figures on thermofisher.cn

For Research Use Only. Not for use in diagnostic procedures. Not for resale without express authorization. Products are warranted to operate or perform substantially in conformance with published Product specifications in effect at the time of sale, as set forth in the Production documentation, specifications and/or accompanying package inserts ("Documentation"). No claim of suitability for use in applications regulated by FDA is made. The warranty pervided herein is valid only when used by property trained individuals. Unless otherwise stated in the Documentation, this warranty is package inserty ("Documentation"). No claim of suitability for use in applications regulated by FDA is made. The warranty gives not other than the Buyer. Any model or sample furnished to Buyer is merely illustrative of the general type and quality of goods and does not represent that any Product will conform to such model or sample furnished to Buyer is merely illustrative of the general type and quality of goods and does not represent that any Product will conform to such model or sample furnished. NO OTHER WARRANTES, EXPRESS OR INVERTID INCLUDING WITHOUT LIMITATION, IMPLIED WARRANTES FOR ANY PARTICI LAR PURPOSE, OR NON INFRINCEMENT. BUYER'S EXCLUSIVE REMEDY FOR NON-CONFORMING PRODUCTS DURING THE WARRANTE PRODUC S DURING THE WARRANTE INCLUDING VIEW ARRANTED FOR CHART PURPOSE, OR NON INFRINCEMENT. BUYER'S SOLE OPTION. THERE IS ALS PURPENT, INJUSTER OR EVENT OF FORCE MALEURE, (II) MISUSE, FAULT OR NEGLIGENCE OF OR REFUND FOR THE NON-CONFORMING PRODUCTS) A ATHRES FOR MANY PARTICLES ON CONJUGATION REPAIR, REPLACE OR REFUND FOR REPORT STORA MANRE FOR WHICH THE WERE NOT DESIGNED, OR (IV) IMPROPER STORAGE AND HANDLUNG OF THE PRODUCTS N A THE RESULT OF (I) ACCIDENT, INSATER OR EVENT OF FORCE MALEURE, (II) MISUSE, FAULT OR NEGLIGENCE OF OR BY BUYER, (III) USE OF THE PRODUCTS IN AMARE FOR WHICH THE WERE NOT DESIGNED, OR (IV) IMPROPER STORAGE AND HANDLUNG OF THE PRODUCTS IN AMARE FOR WHICH THE WERE NOT DESIGNED, OR (IV) IMPROPER STORAGE AND HA

2