

TPR Polyclonal Antibody

Product Details

Size	100 μL	
Species Reactivity	Human	
Host/Isotype	Rabbit / IgG	
Class	Polyclonal	
Туре	Antibody	
Conjugate	Unconjugated	
Immunogen	Recombinant protein corresponding to Human TPR	
Form	Liquid	
Concentration	0.05 mg/mL	
Purification	Antigen affinity chromatography	
Storage buffer	PBS, pH 7.2, with 40% glycerol	
Contains	0.02% sodium azide	
Storage conditions	Store at 4°C short term. For long term storage, store at -20°C, avoiding freeze/thaw cycles.	
RRID	AB_2648857	

Applications	Tested Dilution	Publications
Immunohistochemistry (IHC)	1:20-1:50	-
Immunocytochemistry (ICC/IF)	0.25-2 μg/mL	-

Product Specific Information

Immunogen sequence: RRPPHPLPPR LTIHAPPQEL GPPVQRIQMT RRQSVGRGLQ LTPGIGGMQQ HFFDDEDRTV PSTPTLVVPH RTDGFAEAIH SPQVAGVPRF RFGPPEDMPQ TSSSHS

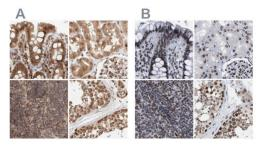
Highest antigen sequence identity to the following orthologs: Mouse - 100%, Rat - 100%.

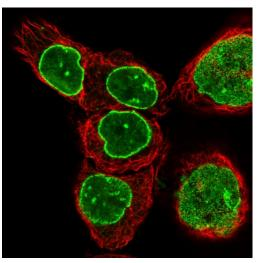
1

Product Images For TPR Polyclonal Antibody

TPR Antibody (PA5-55054) in IHC

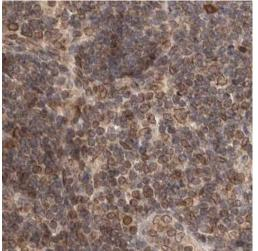
Immunohistochemical staining of TPR in human colon, kidney, lymph node and testis using TPR Polyclonal Antibody (Product # PA5-55054) (A) shows similar protein distribution across tissues to an independent TPR Polyclonal Antibody (B).





TPR Antibody (PA5-55054) in ICC/IF

Immunofluorescent staining of TPR in human cell line A-431 using TPR Polyclonal Antibody (Product # PA5-55054) shows localization to nuclear membrane.



TPR Antibody (PA5-55054) in IHC

Immunohistochemical staining of TPR in human lymph node using TPR Polyclonal Antibody (Product # PA5-55054).

View more figures on thermofisher.cn

For Research Use Only. Not for use in diagnostic procedures. Not for resale without express authorization. Products are warranted to operate or perform substantially in conformance with published Product specifications in effect at the time of sale, as set forth in the Production documentation, specifications and/or accompanying package inserts ("Documentation"). No claim of suitability for use in applications regulated by FDA is made. The warranty provided herein is valid only when used by property trained individuals. Unless otherwise stated in the Documentation, this warranty is package inserts ("Documentation"). No claim of suitability for use in applications regulated by FDA is made. The warranty pay for out or sample furnished to Buyer is merely illustrative of the general type and quality of goods and does not represent that any Product will conform to such model or sample furnished to Buyer is merely illustrative of the general type and quality of goods and does not some the than the Buyer. Asy models or Sample furnished to Buyer is merely illustrative of the general type and quality of goods and does not represent that any Product will conform to such model or sample furnished to Buyer is Buyer ADM model or Sample furnished to Buyer is the SUCTOR (BMD RANT PERFORD) SUCHAR THE WARRANTIES, EXPRESS OR IMPLED, ARE GRANTED INCLUDING WITHOUT LIMITATION, IMPLIED WARRANTIES OF MERCHANTABILITY, FITNESS FOR ANY PARTICULAR PURPOSE, OR NON INFRINGEMENT. BUYER'S EXCLUSIVE REMEDY FOR NON-CONFORMING PRODUCTS NO MOBIGATION OF REPARANTY PERIOD IS LIBRES SOLE OPTION. THERE IS NO LOD TO REPARANTY PERIOD IS ALLERRE, REPLACE OR REFUND FOR REPORDED'S NA MANNER FOR WHICH THE WERE NOT DESIGNED, OR (V) IMPROPER TO REPARANTY FOR ALLERRE, FLUCT OR REFUND FOR REPORDED'S NA MANNER FOR WHICH THE WERE NOT DESIGNED, OR (V) IMPROPER TOR FORAGE AND HANDLUGES, CENTRE OR BUYER, (III) USE OF THE PRODUCTS IN AMANNER FOR WHICH THE WARRANTY FOR ALLERRE, REPLACE OR REFUND FOR REPORDED'S NA MANNER FOR WHICH THE WERE NOT DESIGNED, OR (V) IMPROP

2