



Kallikrein 8 Polyclonal Antibody

Product Details	
Size	100 μL
Species Reactivity	Human
Host/Isotype	Rabbit / IgG
Class	Polyclonal
Туре	Antibody
Conjugate	Unconjugated
Immunogen	Recombinant protein corresponding to Human Kallikrein 8
Form	Liquid
Concentration	0.2 mg/mL
Purification	Antigen affinity chromatography
Storage buffer	PBS, pH 7.2, with 40% glycerol
Contains	0.02% sodium azide
Storage conditions	Store at 4°C short term. For long term storage, store at -20°C, avoiding freeze/thaw cycles.
RRID	AB_2642866

Applications	Tested Dilution	Publications
Immunohistochemistry (IHC)	1:50-1:200	-

Product Specific Information

Immunogen sequence: GSKVKPISLA DHCTQPGQKC TVSGWGTVTS PRENFPDTLN CAEVKIFPQK KCEDAYPGQI TDGMVCAGSS KGADTCEGDS GG

Highest antigen sequence identity to the following orthologs: Mouse - 76%, Rat - 77%.

Product Images For Kallikrein 8 Polyclonal Antibody

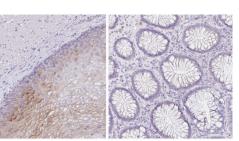
KLK8 in Esophagus KLK8 in Colon

RNA [TPM]



Kallikrein 8 Antibody (PA5-57388)

Relative expression in different tissues in IHC: Detection of differential expression levels of Kallikrein 8 demonstrates antibody specificity. Immunohistochemical analysis of Kallikrein 8 using anti-Kallikrein 8 Polyclonal Antibody (Product # PA5-57388), shows significant staining of Kallikrein 8 in human esophagus and shows minimal or weak staining in human colon tissues. The relative expression levels of Kallikrein 8 within each tissue is shown using RNA-Seq. {RE}

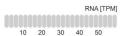


KLK8 in Esophagus

RNA [TPM]

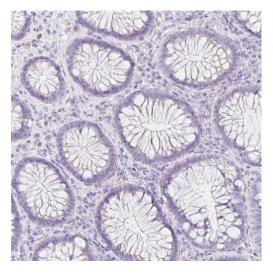
10 20 30 40 50

KLK8 in Colon



Kallikrein 8 Antibody (PA5-57388) in IHC

Immunohistochemical staining of Kallikrein 8 in human esophagus and colon tissues using Kallikrein 8 Polyclonal Antibody (Product # PA5-57388). Corresponding KLK8 RNA-seq data are presented for the same tissues.



Kallikrein 8 Antibody (PA5-57388) in IHC

Immunohistochemical staining of Kallikrein 8 in human colon using Kallikrein 8 Polyclonal Antibody (Product # PA5-57388) shows low expression as expected.

View more figures on thermofisher.cn

For Research Use Only, Not for use in diagnostic procedures. Not for resale without express authorization, Products are warranted to operate or perform substantially in conformance with published Product specifications in effect at the time of sale, as set forth in the Production documentation, specifications and/or accompanying package inserts ("Documentation"). No claim of suitability for use in applications regulated by FDA is made. The warranty provided herein is valid only when used by properly trained individuals. Unless of services the use of subject to normal, proper and intended usage. This warranty does not extend to anyone other than the Buyer. Any model or sample furnished to Buyer is merely illustrative of the general type and quality of goods and does not represent that any Product will conform to such model or sample. NO OTHER WARRANTIES, EXPRESS OR IMPLED, ARE GRANTED INCLUDING WITHOUT LIMITATION, IMPLIED WARRANTIES OF MERCHANTABILITY, FITNESS FOR ANY PARTICULAR PURPOSE, OR NON INFRINGEMENT.

BUYER'S EXCLUSIVE REMEDY FOR NON-CORNORMOR PRODUCTS DURING THE WARRANTY PERFIOI DIS LIMITED. A REFLION FOR THE NON-CONFORMING PRODUCTS AS THE RESULT OF (I) ACCIDENT, DISASTER OR EVENT OF FORCE MAJEURE, (II) MISUSE, FAULT OR NEGLIGENCE OF OR BY BUYER, (III) USE OF THE PRODUCTS IN A MANNER FOR WHICH THEY WERE NOT DESIGNED, OR (IV) IMPROPER STORAGE AND HANDLING OF THE PRODUCTS. Unless otherwise expressly stated on the Product or in the documentation accompanying is.