



ITGA3 Polyclonal Antibody

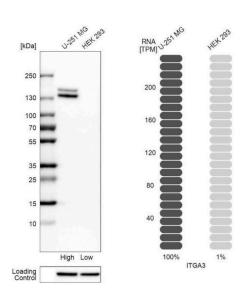
Product Details		
Size	100 μL	
Species Reactivity	Human, Rat	
Published Species	Rat, Mouse	
Host/Isotype	Rabbit / IgG	
Class	Polyclonal	
Туре	Antibody	
Conjugate	Unconjugated	
Immunogen	Recombinant protein corresponding to Human ITGA3	
Form	Liquid	
Concentration	0.1 mg/mL	
Purification	Anitgen affinity chromatography	
Storage buffer	PBS, pH 7.2, with 40% glycerol	
Contains	0.02% sodium azide	
Storage conditions	Store at 4°C short term. For long term storage, store at -20°C, avoiding freeze/thaw cycles.	
RRID	AB_2789515	

Applications	Tested Dilution	Publications
Western Blot (WB)	0.04-0.4 μg/mL	1 Publication
Immunohistochemistry (IHC)	1:50-1:200	1 Publication

Product Specific Information

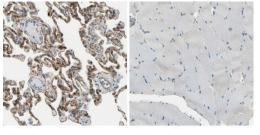
Immunogen sequence: AQALENHTEV QFQKECGPDN KCESNLQMRA AFVSEQQQKL SRLQYSRDVR KLLLSINVTN TRTSERSGED AHEALLTLVV PPALLLSSVR PPGACQANET IFCELGNPFK RNQRMELLIA FEVIGV

Product Images For ITGA3 Polyclonal Antibody



ITGA3 Antibody (PA5-82356)

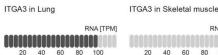
Relative expression in western blot: Antibody specificity was demonstrated by detection of known differential basal expression of the target across tissue/cell models. Expression of ITGA3 was observed specifically in U-251MG cells and in HEK293 cells using anti-ITGA3 Polyclonal Antibody (Product #PA5-82356) in western blot. The relative expression levels of ITGA3 within each cell line is shown using RNA-Seq. {RE}



RNA [TPM]

ITGA3 Antibody (PA5-82356)

Relative expression in different tissues in IHC: Detection of differential expression levels of ITGA3 demonstrates antibody specificity. Immunohistochemical analysis of ITGA3 using anti-ITGA3 Polyclonal Antibody (Product #PA5-82356), shows significant staining of ITGA3 in lung and shows minimal or weak staining in skeletal muscle tissues. The relative expression levels of ITGA3 within each tissue is shown using RNA-Seq. {RE}



□ 2 References

Western Blot (1)

American journal of physiology. Renal physiology

Role of -adducin in actin cytoskeleton rearrangements in podocyte pathophysiology.

"PA5-82356 was used in Western Blotting to demonstrate that reduced membrane expression of -adducin (ADD3) in podocytes rearranges the localization and morphology of the actin cytoskeleton that replaces unbranched stress fibers with branched F-actin nets."

Authors: Gao W,Liu Y,Fan L,Zheng B,Jefferson JR,Wang S,Zhang H,Fang X,Nguyen BV,Zhu T,Roman RJ,Fan F

Year 2021

Species Mouse Rat

Dilution 1:1000 1:1000

Immunohistochemistry (1)

American journal of physiology. Renal physiology

Role of -adducin in actin cytoskeleton rearrangements in podocyte pathophysiology.

"PA5-82356 was used in Western Blotting to demonstrate that reduced membrane expression of -adducin (ADD3) in podocytes rearranges the localization and morphology of the actin cytoskeleton that replaces unbranched stress fibers with branched F-actin nets."

Authors: Gao W,Liu Y,Fan L,Zheng B,Jefferson JR,Wang S,Zhang H,Fang X,Nguyen BV,Zhu T,Roman RJ,Fan F

Year 2021

Species Mouse Rat

Dilution 1:1000 1:1000

For research use Only, not for use in diagnostic procedures. Not for resea without express authorization. Products are warrantee to operate or perform sustainating in conformance with published Product specifications and or accompanying package interest ("Documentation"). No claim of suitability for use in applications regulated by FDA is made. The warranty provided herein is valid only when used by properly trained individuals. Unless otherwise stated in the Documentation, this warranty is provided to normal proper and intended usage. This warranty is limited to one year from date of shipment when the Product is subjected to normal, proper and intended usage. This warranty does not extend to anyone other than the Buyer. Any model or sample furnished to Buyer is merely illustrative of the general type and quality of goods and does not represent that any Product will conform to such model or sample. NO OTHER WARRANTIES, EXPRESS OR IMPLED, ARE GRANTED INCLUDING WITHOUT LIMITATION, IMPLIED WARRANTIES OF MERCHANTABILITY, FITNESS FOR ANY PARTICULAR PURPOSE, OR NON INFRINGEMENT.

BUYER'S EXCLUSIVE REMEDY FOR NON-CONFORMING PRODUCTS DURING THE WARRANTY PERIOD IS LIMITED TO REPAIR, REPLACEMENT OF OR REFUND FOR THE NON-CONFORMING PRODUCTS; AT SELLET'S SOLE OPTION. THERE IS NO DELIGATION TO REPAIR, REPLACE OR REFUND FOR REFUND FOR THE RON-CONFORMING PRODUCTS AS THE RESULT OF (I) ACCIDENT, DISASTER OR EVENT OF FORCE MAJEURE, (II) MISUSE, FAULT OR NEGLIGENCE OF OR BY BUYER, (III) USE OF THE PRODUCTS IN A MANNER FOR WHICH THEY WERE NOT DESIGNED, OR (IV) IMPROPER STORAGE AND HANDLING OF THE PRODUCTS. IN VIVO therapeutic uses, or any type of consumption by or application to human or animals.