Performance guarenteed'

ITGA3 Polyclonal Antibody


Product Details

Size	100 μL	
Species Reactivity	Human, Mouse, Rat	
Host/Isotype	Rabbit / IgG	
Class	Polyclonal	
Туре	Antibody	
Conjugate	Unconjugated	
Immunogen	Synthetic peptide, corresponding to amino acids 500-550 of Human Integrin alpha-3.	
Form	Liquid	
Concentration	1 mg/mL	
Purification	Antigen affinity chromatography	
Storage buffer	PBS, pH 7.2, with 50% glycerol	
Contains	0.02% sodium azide	
Storage conditions	Store at 4°C short term. For long term storage, store at -20°C, avoiding freeze/thaw cycles.	
RRID	AB_2803328	

Applications	Tested Dilution	Publications
Western Blot (WB)	1:500-1:1,000	-
Immunocytochemistry (ICC/IF)	1:100	-


1

Product Images For ITGA3 Polyclonal Antibody




ITGA3 Antibody (PA5-86556) in WB

Western blot was performed using Anti-ITGA3 Polyclonal Antibody (Product # PA5-86556) and a 117 kDa band corresponding to ITGA3 was observed in U-87 MG, A549, A-431, HeLa, Mouse Lung and Rat Lung which are reported to be positive cell lines and tissue models but not in other cell lines Daudi, HEK-293, K-562 and tissue models Mouse skeletal muscle, Rat skeletal muscle. Membrane enriched extracts (30 µg lysate) of U-87 MG (Lane 1), A549 (Lane 2), A-431 (Lane 3), HeLa (Lane 4), Daudi (Lane 5), HEK-293 (Lane 6), K-562 (Lane 7), Mouse Lung (Lane 8), Mouse Skeletal Muscle (Lane 9), Rat Lung (Lane 10), Rat Skeletal Muscle (Lane 11) were electrophoresed using NuPAGE[™] 4-12% Bis-Tris Protein Gel (Product # NP0322BOX). Resolved proteins were then transferred onto a nitrocellulose membrane (Product # IB23001) by iBlot® 2 Dry Blotting System (Product # IB21001). The blot was probed with the primary antibody (1:500 dilution) and detected by chemiluminescence with Goat anti-Rabbit IgG (Heavy Chain) Superclonal[™] Recombinant Secondary Antibody, HRP (Product # A27036,1:10,000 dilution) using the iBright[™] FL1500 Imaging System (Product # A44115). Chemiluminescent detection was performed using SuperSignal[™] West Pico PLUS Chemiluminescent Substrate (Product # 34580).



ITGA3 Antibody (PA5-86556)

Antibody specificity was demonstrated by detection of differential basal expression of the target across cell lines and tissues owing to their inherent genetic constitution. Relative expression of ITGA3 was observed in U-87 MG, A549, A-431, HeLa, Mouse Lung and Rat Lung in comparison to Daudi, HEK-293, K-562, Mouse skeletal muscle and Rat skeletal muscle using Anti-ITGA3 Polyclonal Antibody (Product # PA5-86556) in Western Blot. {RE}



ITGA3 Antibody (PA5-86556) in WB

Western blot analysis of ITGA3 in Lane 1: AML-12 whole cell lysate (20 μ g), Lane 2: PC12 whole cell lysate (10 μ g), Lane 3: HepG2 whole cell lysate (20 μ g). Sample was incubated with ITGA3 polyclonal antibody (Product # PA5-86556) using a 1:500 dilution.

View more figures on thermofisher.cn

For Research Use Only. Not for use in diagnostic procedures. Not for resale without express authorization. Products are warranted to operate or perform substantially in conformance with published Product specifications in effect at the time of sale, as set forth in the Production documentation, specifications and/or accompanying package inserts ("Documentation"). No claim of suitability for use in applications regulated by FDA is made. The warranty provided herein is valid only when used by properly trained individuals. Unless otherwise stated in the Documentation, this warranty is limited to one year from date of shipment when the Product is subjected to normal, proper and intended usage. This warranty does not extend to anyone other than the Buyer. Any model or sample furnished to Buyer is merely illustrate of the general type and quality of goods and does not represent that any Product will conform to such model or sample. No OTHER WARRANTIES, EXPRESS OR IMPLED, ARER CRANTED INCLUDING WITHOUT LIMITATION, IMPLED WARRANTIES OF MERCHANTABILITY. THRESS FOR ANY PARTICULAR PURPROSE, OR NON INFRINGEMENT. BUYER'S EXCLUSIVE REMEDY FOR NON-CONFORMING PRODUCTS OUTING THE WARRANTY PERIOD IS UNITED TO REPAIR, REPLACEMENT OF OR REFUND FOR THE NON-CONFORMING PRODUCTS) AS THERE IS ON OBLIGATION TO FORCE MAJEURE, (II) MISUSE, FAULT OR NEGLIGENCE OF OR BY BUYER, (III) USE OF THE NON-CONFORMING PRODUCTS). A MANNER FOR EVENT OF FOR CENT. THERE IS NO OBLIGATION TO FORCE MAJEURE, (III) MISUSE, FAULT OR NEGLIGENCE OF OR BY BUYER, (III) USE OF THE NON-CONFORMING PRODUCTS) AS THERE WORD DESIGNED, OR (IV) IMPROPER STORAGE AND HANDLING OF THE RODUCTS. Unless otherwise expressing stated on the Product or in the documentation accompanying the Product, the Product is intended for research only and is not to be used for any other purpose, including without limitation, unauthorized commercial uses, in vitro diagnostic uses, ex vivo or in vivo thrapeutic uses, or any type of consumption by or application to human or animals.