Performance guarenteed'

14-3-3 beta/epsilon/zeta Monoclonal Antibody (3C8)

Product Details

Size	50 µg	
Species Reactivity	Human, Mouse, Rat	
Host/Isotype	Mouse / IgG2b	
Class	Monoclonal	
Туре	Antibody	
Clone	3C8	
Conjugate	Unconjugated	
Immunogen	Human 14-3-3 beta fusion protein.	
Form	Liquid	
Concentration	1 mg/mL	
Storage conditions	Store at 4°C short term. For long term storage, store at -20°C, avoiding freeze/thaw cycles.	
RRID	AB_1954768	

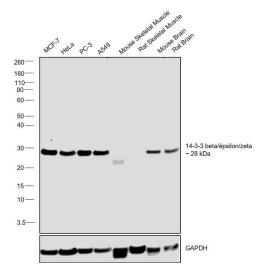
Applications	Tested Dilution	Publications
Western Blot (WB)	1-10 μg/mL	-

Product Specific Information

Recommended positive controls: HeLa Cell Lysate, Mouse Brain Tissue Extract, Rat Brain Tissue Extract.

1

Product Images For 14-3-3 beta/epsilon/zeta Monoclonal Antibody (3C8)




14-3-3 beta/epsilon/zeta Antibody (MA1-34561) in WB

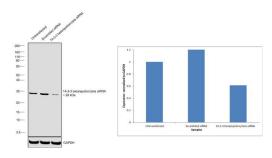
Western blot was performed using Anti-14-3-3 beta/epsilon/zeta Monoclonal Antibody (3C8) (Product # MA1-34561) and a 28 kDa band corresponding to 14-3-3 protein beta/epsilon/zeta was observed across the cell lines and tissues tested. Membrane enriched extracts (30 µg lysate) of MCF7 (Lane 1), HeLa (Lane 2), PC-3 (Lane 3), A549 (Lane 4), Mouse Skeletal Muscle (Lane 5), Rat Skeletal Muscle (Lane 6), Mouse Brain (Lane 7), Rat Brain (Lane 8) were electrophoresed using NuPAGETM 4-12% Bis-Tris Protein Gel (Product # NP0321BOX). Resolved proteins were then transferred onto a Nitrocellulose membrane (Product # IB23001) by iBlot® 2 Dry Blotting System (Product # IB21001). The blot was probed with the primary antibody (1 µg/mL) and detected by chemiluminescence with Goat anti-Mouse IgG (H+L) SuperclonalTM Recombinant Secondary Antibody, HRP (Product # A28177, 1:10,000 dilution) using the iBright FL 1000 (Product # A32752). Chemiluminescent detection was performed using Novex® ECL Chemiluminescent Substrate Reagent Kit (Product # WP20005).

14-3-3 beta/epsilon/zeta Antibody (MA1-34561)

Antibody specificity was demonstrated by siRNA mediated knockdown of target protein. MCF7 cells were transfected with 14-3-3 protein beta/epsilon/zeta siRNA and decrease in signal intensity was observed in Western Blot application using Anti-14-3-3 beta/epsilon/zeta Monoclonal Antibody (3C8) (Product # MA1-34561). {KD}



14-3-3 beta/epsilon/zeta Antibody (MA1-34561) in WB



Knockdown of 14-3-3 protein beta/epsilon/zeta was achieved by transfecting MCF7 with 14-3-3 protein beta/epsilon/zeta specific siRNAs (Silencer® select Product # s14961, s14962, s14972). Western blot analysis (Fig. a) was performed using Membrane enriched extracts from the 14-3-3 protein beta /epsilon/zeta knockdown cells (lane 3), non-targeting scrambled siRNA transfected cells (lane 2) and untransfected cells (lane 1). The blot was probed with 14-3-3 beta/epsilon/zeta Monoclonal Antibody (3C8) (Product # MA1-34561, 1 µg/mL) and Goat Mouse IgG (H+L), Superclonal[™] Recombinant Secondary Antibody, HRP (Product # A28177, 1:10,000 dilution). Densitometric analysis of this western blot is shown in histogram (Fig. b). Decrease in signal upon siRNA mediated knock down confirms that antibody is specific to 14-3-3 protein beta /epsilon/zeta.

View more figures on thermofisher.cn

For Research Use Only. Not for use in diagnostic procedures. Not for resale without express authorization. Products are warranted to operate or perform substantially in conformance with published Product specifications in effect at the time of sale, as set forth in the Production occumentation, specifications and effort and the advecting package inserts ("Documentation"). No claim of suitability for use in applications regulated by FDA is made. The warranty provided herein is valid only when used by properly trained individuals. Unless otherwise stated in the Documentation, this warranty is initiated to one year from date of shipment when the Product is subjected to normal, proper and intended usage. This warranty does not extend to anyone other than the Buyer. Any model or sample turnished to Buyer is merely illustrative of the general type and quality of goods and does not represent that any Product will conform to such model or sample. NO OTHER WARRANTES, EXPRESS OR INNELD, ARE GRANTED INCLUDING WITHOUT LIMITATION, IMPLIED WARRANTES OF MERCHANTABILITY, FITNESS FOR ANY PARTICLUAR PURPOSE, OR NON INFRINGEMENT. BUYER'S EXCLUSIVE EMEMBED'S POR NON-CONFERNING FRODUCTS DURING THE WARRANT PERIOD IS LIMITED TO REPAR, REPLACE OR REFUND FOR THE NON-CONFORMING PRODUCTS SOLE OPTION TO TREPAR, REPLACE OR REFUND FOR THE NON-CONFORMING PRODUCTS SOLE OPTION. THERE IS NO OBLICATION TO REPAR, REPLACE OR REFUND FOR THE NON-CONFORMING PRODUCTS AS THE RESULT OF (I) ACCIDENT, DISASTER OR EVENT OF FORCE MAJEURE, (II) MISUSE, FAULT OR NEGLIGENCE OF OR BY BUYER, (III) USE OF THE PRODUCTS IN A MANNER FOR WHICH THEY WERE NOT DESIGNED, OR (IV) IMPROPER STORAGE AND HANDLING OF THE PRODUCTS. Unless otherwise expressly stated on the Product or in the documentation accompanying the Product is intended for research only and is not to be used for any other purpose, including without limitation, unauthorizad commercial uses, in vitro diagnostic uses, or vitro of rol consumption to human or animals.

2