Performance guarenteed

# **ADFP Polyclonal Antibody**

#### **Product Details**

Size	100 μL	
Species Reactivity	Bovine, Human, Mouse, Rat	
Published Species	Human, Mouse	
Host/Isotype	Rabbit / IgG	
Class	Polyclonal	
Туре	Antibody	
Conjugate	Unconjugated	
Immunogen	Synthetic peptide corresponding to the C-terminal region (within residues 350-425) of mouse ADFP.	
Form	Liquid	
Concentration	1 mg/mL	
Purification	Antigen affinity chromatography	
Storage buffer	PBS	
Contains	0.02% sodium azide	
Storage conditions	-20° C, Avoid Freeze/Thaw Cycles	
RRID	AB_2223607	

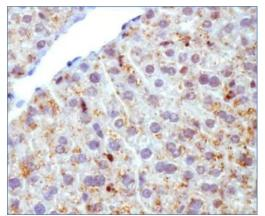
Applications	Tested Dilution	Publications
Western Blot (WB)	2 μg/mL	2 Publications
Immunohistochemistry (IHC)	-	3 Publications
Immunohistochemistry (Paraffin) (IHC (P))	1:200	1 Publication
Immunohistochemistry (Frozen) (IHC (F))	Assay-Dependent	-
Immunocytochemistry (ICC/IF)	1:50-1:200	2 Publications
Flow Cytometry (Flow)	-	1 Publication

## **Product Specific Information**

The target sequence has 88% sequence homology with rat ADFP.

# Product Images For ADFP Polyclonal Antibody

1




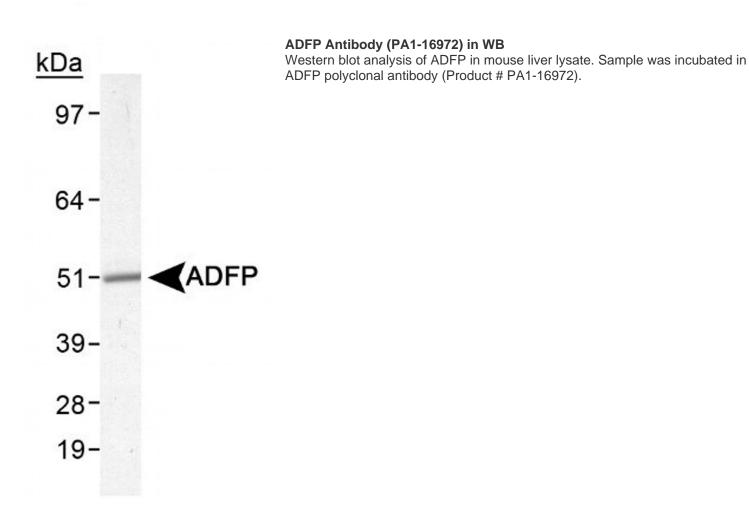
# ADFP Antibody (PA1-16972) in IHC (F)

Immunohistochemical analysis of ADFP in mouse liver. Samples were incubated with ADFP polyclonal antibody (Product # PA1-16972) followed by using DAB with hematoxylin counterstain.

#### ADFP Antibody (PA1-16972) in WB

Western blot analysis of ADFP in 0.5 mg/mL HepG2 lysate. Samples were incubated in ADFP polyclonal (Product # PA1-16972). This experiment was performed under reducing conditions using the 12-230 kDa separation system.





View more figures on thermofisher.cn

# 9 References

## Western Blot (2)

EMBO molecular medicine	Year
Aged lipid-laden microglia display impaired responses to stroke.	2023
"Published figure using ADFP polyclonal antibody (Product # PA1-16972) in Immunohistochemistry"	
Authors: Arbaizar-Rovirosa M,Pedragosa J,Lozano JJ,Casal C,Pol A,Gallizioli M,Planas AM	
FASEB journal : official publication of the Federation of American Societies for Experimental Biology	<b>Year</b> 2019
Myonectin deletion promotes adipose fat storage and reduces liver	Species
steatosis.	Mouse
"PA1-16972 was used in Western Blotting to determine myonectin's requirement for metabolic homeostasis in a genetic mouse model."	
Authors: Little HC,Rodriguez S,Lei X,Tan SY,Stewart AN,Sahagun A,Sarver DC,Wong GW	
nmunohistochemistry (3)	
EMBO molecular medicine	Year
Aged lipid-laden microglia display impaired responses to stroke.	2023
"Published figure using ADFP polyclonal antibody (Product # PA1-16972) in Immunohistochemistry"	
Authors: Arbaizar-Rovirosa M,Pedragosa J,Lozano JJ,Casal C,Pol A,Gallizioli M,Planas AM	
Bioscience reports	Year
Mex3c mutation affects lactation through impairing milk ejection in	2020
female mice.	Species
"Published figure using ADFP polyclonal antibody (Product # PA1-16972) in Immunohistochemistry"	Mouse
Authors: Du Y,Sun D,Li Y	Dilution
	1:200

View more IHC references on thermofisher.cn

## More applications with references on thermofisher.cn

IHC (P) (1) ICC/IF (2) Flow (1)

For Research Use Only. Not for use in diagnostic procedures. Not for resale without express authorization. Products are warranted to operate or perform substantially in conformance with published Product specifications in effect at the time of sale, as set forth in the Production documentation, specifications and/or accompanying package inserts ("Documentation"). No claim of suitability for use in applications regulated by FDA is made. The warranty provided herein is valid only when used by properly trained individuals. Unless otherwise stated in the Documentation, this warranty is limited to one year from date of shipment when the Product is subjected to normal, proper and intended usage. This warranty does not extend to anyone other than the Buyer. Any model or sample furnished to Buyer is merely illustrative of the general type and quality of goods and does not represent that any Product will conform to such model or sample. No OTHER WARRANTES, EXPRESS OR IMPLED, ARRANTES, EXPRESS OR IMPLED, ARRANTES, EXPRESS OR IMPLED, ARRANTES OF MERCHANTABILITY. THRESS FOR ANY PARTICULAR PURPRISE, GOR NON-INFRINGEMENT. BUYER'S EXCLUSIVE REMEDY FOR NON-CONFORMING PRODUCT(5) AT SELLER'S SOLE OPTION. THERE IS NO OBLIGATION TO REPAIR, REPLACE OR REFUND FOR THE NON-CONFORMING PRODUCT(5) AT SELLER'S SOLE OPTION. THERE IS NO OBLIGATION TO REPAIR, REPLACE OF OR BY BUYER'S LINES OF THE RODUCTS AS THE RESULT OF (I) ACCIDENT, DISASTER OR EVENT OF FORCE MAJELURE, (III) MISUSE, FAULT OR NEGLIGENCE OF OR BY BUYER. (III) USE OF THE PRODUCTS IN A MANNER FOR WHICH THEY WERE NOT DESIGNED, OR (IV) IMPROPER STORAGE AND HADDLING OF THE PRODUCTS. Not and and on an accompanying the Product, the Product is intended for research only and is not to be used for any other purpose, including without limitation, unauthorized commercial uses, in vitro diagnostic uses, ex vivo or in vivo therapeutic uses, or any type of consumption by or application to human or animals.