Performance guarenteed

# **DPPA5 Polyclonal Antibody**

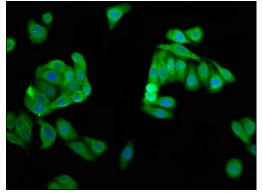
### **Product Details**

100 µg
Human, Mouse
Rabbit / IgG
Polyclonal
Antibody
Unconjugated
Recombinant Human Developmental pluripotency-associated 5 protein (1-116AA)
Liquid
4.62 mg/mL
Protein G
PBS, pH 7.4, with 50% glycerol
0.03% ProClin 300
-20°C or -80°C if preferred
AB_2867140

Applications	Tested Dilution	Publications
Western Blot (WB)	1:500-1:5,000	-
Immunohistochemistry (Paraffin) (IHC (P))	1:200-1:500	-
Immunocytochemistry (ICC/IF)	1:50-1:200	-
ELISA (ELISA)	Assay-dependent	-

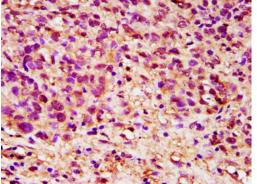
1

## Product Images For DPPA5 Polyclonal Antibody



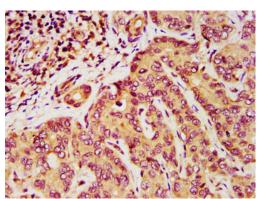
#### DPPA5 Antibody (PA5-112405) in ICC/IF

Immunocytochemichal analysis of DPPA5 in HepG2 cells using a Polyclonal antibody (Product # PA5-112405) at a dilution of 1:66. The cells were fixed in 4% formaldehyde, permeabilized using 0.2% Triton X-100 and blocked in 10% normal Goat Serum. The cells were then incubated with the antibody overnight at 4°C. The secondary antibody was Alexa Fluor 488-congugated Goat Anti-Rabbit IgG(H+L). Cells were also counter-stained with DAPI.



#### DPPA5 Antibody (PA5-112405) in IHC (P)

Immunocytochemical analysis of paraffin-embeded DPPA5 in human ovarian cancer using a DPPA5 Polyclonal antibody (Product # PA5-112405) at a dilution of 1:200.



#### DPPA5 Antibody (PA5-112405) in IHC (P)

Immunocytochemical analysis of paraffin-embeded DPPA5 in human liver cancer using a DPPA5 Polyclonal antibody (Product # PA5-112405) at a dilution of 1: 200.

#### View more figures on thermofisher.cn

For Research Use Only. Not for use in diagnostic procedures. Not for resale without express authorization. Products are warranted to operate or perform substantially in conformance with published Product specifications in effect at the time of sale, as set forth in the Production documentation, specifications and/or accompanying package inserts ("Documentation"). No claim of suitability for use in applications regulated by FDA is made. The warranty provided herein is valid only when used by properly trained individuals. Unless otherwise stated in the Documentation, this warranty is used to a sample furnished to supprise the Product is subjected to normal, proper and intended usage. This warranty does not extend to anyone other than the Buyer. Any model or sample furnished to Buyer is merely illustrative of the general type and quality of goods and does not represent that any Product will conform to such model or sample furnished to Buyer is merely illustrative of the general type and quality of goods and does not represent that any Product will conform to such model or sample furnished. Dispect Mark MATES, EXPRESS OR INNER, EXPRESS OR INNER, EXPLORED SCH MINELD, ARE GRANTED INCLUDING WITHOUT LIMITATION, IMPLIED WARRANTES OF MERCHANTABILITY, ITHESS FOR ANY PARTICURS DON NON INFRINGEMENT. BUYER'S EXCLUSIVE REMEND'S FOR NON-CONFIGNING PRODUCTS DURING THE WARRANT PERIOD IS LIMITED TO REPAR, REPLACE OR REFUND FOR THE NON-CONFORMING PRODUCTS SOLE OPTION. THERE IS NO BULGATION TO REPAR, REPLACE OR REFUND FOR THE NON-CONFORMING PRODUCTS AS THE RESULT OF (I) ACCLIDENT, DISASTER OR EVENT OF FORCE MAJEURE, (II) MISUSE, FAULT OR NEGLICENCE OF OR BY BUYER, (III) USE OF THE PRODUCTS IN A MANNER FOR WHICH THEY WERE NOT DESIGNED, OR (IV) IMPROPER STORAGE AND HANDLING OF THE PRODUCTS. Unless otherwise asysteation the documentation accompanying the Product is intended for research only and is not to be used for any other purpose, including without limitation, unauthorized commercial uses, in vitro of diagnostic uses, ex vico ori