

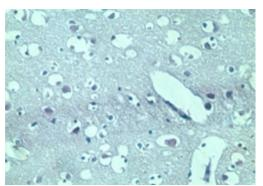


TRBP Polyclonal Antibody

Product Details	
Size	100 μg
Species Reactivity	Horse, Human, Non-human primate
Host/Isotype	Rabbit / IgG
Class	Polyclonal
Type	Antibody
Conjugate	Unconjugated
Immunogen	A portion of amino acids 340-366 of human TRBP
Form	Liquid
Concentration	0.5 mg/mL
Purification	Protein G
Storage buffer	PBS
Contains	0.05% sodium azide
Storage conditions	Store at 4°C short term. For long term storage, store at -20°C, avoiding freeze/thaw cycles.
RRID	AB_2540701

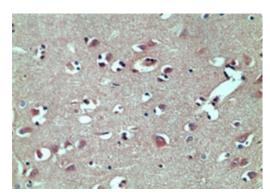
Applications	Tested Dilution	Publications
Western Blot (WB)	5-8 μg/mL	-
Immunohistochemistry (Paraffin) (IHC (P))	5-10 μg/mL	-

Product Images For TRBP Polyclonal Antibody



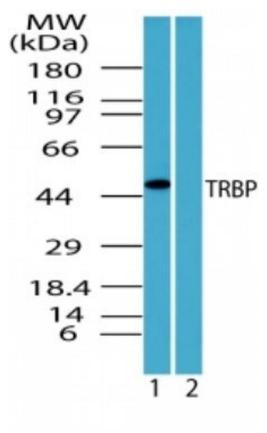
TRBP Antibody (PA5-23175) in IHC (P)

Immunohistochemical analysis of TRBP in normal human brain. Samples were incubated in TRBP polyclonal antibody (Product # PA5-23175) using a dilution of 5 μ g/mL. Control (rabbit Ig).



TRBP Antibody (PA5-23175) in IHC (P)

Immunohistochemical analysis of TRBP in normal human brain. Samples were incubated in TRBP polyclonal antibody (Product # PA5-23175) using a dilution of $5 \mu g/mL$.



TRBP Antibody (PA5-23175) in WB

Western blot analysis of TRBP in human brain lysate in the 1) absence, 2) presence of immunizing peptide. Samples were incubated in TRBP polyclonal antibody (Product # PA5-23175) using a dilution of 6 µg/mL.