Performanc

RNF23 Polyclonal Antibody

Product Details

Size	100 μL
Species Reactivity	Human, Mouse, Rat
Host/Isotype	Rabbit / IgG
Class	Polyclonal
Туре	Antibody
Conjugate	Unconjugated
Immunogen	Recombinant protein fragment corresponding to a region within amino acids 95 and 420 of Human RNF23
Form	Liquid
Concentration	1 mg/mL
Purification	Antigen affinity chromatography
Storage buffer	0.1M tris glycine, pH 7, with 20% glycerol
Contains	0.01% thimerosal
Storage conditions	Store at 4°C short term. For long term storage, store at -20°C, avoiding freeze/thaw cycles.
RRID	AB_2548245

Applications	Tested Dilution	Publications
Western Blot (WB)	1:500-1:3,000	-
Immunohistochemistry (Paraffin) (IHC (P))	1:100-1:1,000	-

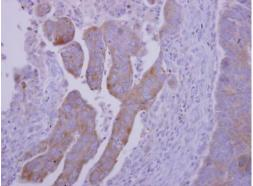
Product Specific Information

Recommended positive controls: A431, mouse testis, rat testis.

Predicted reactivity: Mouse (97%), Rat (96%), Pig (99%), Chimpanzee (87%).

Store product as a concentrated solution. Centrifuge briefly prior to opening the vial.

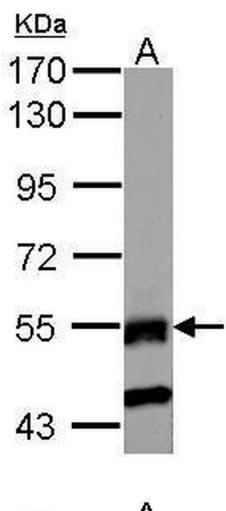
Product Images For RNF23 Polyclonal Antibody



RNF23 Antibody (PA5-30771) in IHC (P)

RNF23 Polyclonal Antibody detects TRIM39 protein at cytosol on human colon carcinoma by immunohistochemical analysis. Sample: Paraffin-embedded colon carcinoma. RNF23 Polyclonal Antibody (Product # PA5-30771) dilution: 1:500. Antigen Retrieval: EDTA based buffer, pH 8.0, 15 min.

1

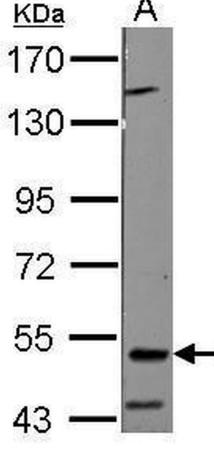


RNF23 Antibody (PA5-30771) in WB

Western Blot using RNF23 Polyclonal Antibody (Product # PA5-30771). Sample (50 µg of whole cell lysate). Lane A: mouse testis . 7.5% SDS PAGE. RNF23 Polyclonal Antibody (Product # PA5-30771) diluted at 1:1,000.

RNF23 Antibody (PA5-30771) in WB

Western Blot using RNF23 Polyclonal Antibody (Product # PA5-30771). Sample (50 µg of whole cell lysate). Lane A: Rat testis . 7.5% SDS PAGE. RNF23 Polyclonal Antibody (Product # PA5-30771) diluted at 1:1,000.



View more figures on thermofisher.cn

For Research Use Only. Not for use in diagnostic procedures. Not for resale without express authorization. Products are warranted to operate or perform substantially in conformance with published Product specifications in effect at the time of sale, as set forth in the Production documentation, specifications and/or accompanying package inserts ("Documentation"). No claim of suitability for use in applications regulated by FDA is made. The warranty provided herein is valid only when used by properly trained individuals. Unless otherwise stated in the Documentation, this warranty is limited to one year from date of shipment when the Product is subjected to normal, proper and intended usage. This warranty does not extend to anyone other than the Buyer. Any model or sample furnished to Buyer is merely illustrative of the general type and quality of goods and does not prepresent that any Product till conform to suite biole. No OTHER WARRANTIES, SEXPRESS OR IMPLED, ARE GRANTED INCLUDING WITHOUT LIMITATION. IMPLED WARRANTIES OF MARY PARTICULAR PURPOSE, OR NON INFRINGEMENT. BUYER'S EXCLUSIVE REMEDY FOR NON-CONFORMING PRODUCTS SURING THE WARRANTY PERIOD IS LIMITED TO REPAIR, REPLACEMENT OF OR REFUND FOR THE NON-CONFORMING PRODUCTS (S) as the RESULT OF (I) ACCIDENT, DISASTER OR EVENT OF FORCE MAJEURE, GIU MISUSE, FAULT OR NEGLIGENCE OF OR BY BUYER, (III) USE OF THE PRODUCTS. IN A MANNER FOR WHICH THEY WERE NOT DESIGNED, OR (V) IMPROPER STORAGE AND HANDLING OF THE PRODUCTS. IN A MANNER FOR WHICH THEY WERE NOT DESIGNED, OR (V) IMPROPER STORAGE AND HANDLING OF THE PRODUCTS. IN ensuring without limitation, unauthorized commercial uses, in vitro diagnostic uses, ex vivo or in vivo therapeutic uses, or any type of consumption by or application to human or animals.