



14-3-3 eta Polyclonal Antibody

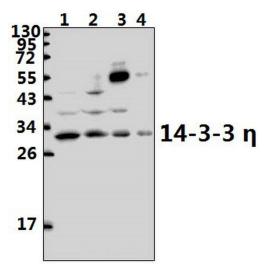
Product Details		
Size	100 μL	
Species Reactivity	Human, Mouse, Rat	
Host/Isotype	Rabbit / IgG	
Class	Polyclonal	
Туре	Antibody	
Conjugate	Unconjugated	
Immunogen	Synthetic peptide corresponding to amino acids 50-100 of Human 14-3-3 eta.	
Form	Liquid	
Concentration	1 mg/mL	
Purification	Antigen affinity chromatography	
Storage buffer	PBS, pH 7.2, with 50% glycerol	
Contains	0.02% sodium azide	
Storage conditions	Store at 4°C short term. For long term storage, store at -20°C, avoiding freeze/thaw cycles.	
RRID	AB_2719026	

Applications	Tested Dilution	Publications
Western Blot (WB)	1:500-1:1,000	-
Immunohistochemistry (Paraffin) (IHC (P))	1:50-1:200	-
Immunocytochemistry (ICC/IF)	1:50-1:200	-

Product Specific Information

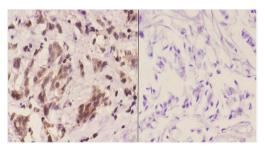
The antibody was affinity-purified from rabbit antiserum by affinity-chromatography using epitope-specific immunogen and the purity is > 95% (by SDS-PAGE).

Product Images For 14-3-3 eta Polyclonal Antibody



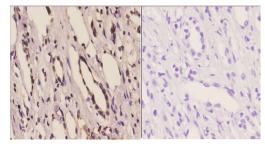
14-3-3 eta Antibody (PA5-75298) in WB

Western blot analysis of 14-3-3 eta in Lane 1: PC3 whole cell lysate (40 μ g), Lane 2: HEK293T whole cell lysate (40 μ g), Lane 3: the Brain tissue lysate of mouse (20 μ g), Lane 4: the Brain tissue lysate of rat (20 μ g). Samples were incubated with 14-3-3 eta polyclonal antibody (Product # PA5-75298) at a dilution of 1:1,000.



14-3-3 eta Antibody (PA5-75298) in IHC (P)

Immunohistochemistry analysis of 14-3-3 eta in paraffin-embedded human breast carcinoma tissue (cytoplasmic and nucleus staining) and negative control (right, with PBS only). Samples were incubated with 14-3-3 eta polyclonal antibody (Product # PA5-75298) at a dilution of 1:50, followed by goat Anti-Rabbit IgG-biotin and avidin peroxidase.



14-3-3 eta Antibody (PA5-75298) in IHC (P)

Immunohistochemistry analysis of 14-3-3 eta in paraffin-embedded human kidney carcinoma tissue (cytoplasmic and nucleus staining) and negative control (right, with PBS only). Samples were incubated with 14-3-3 eta polyclonal antibody (Product # PA5-75298) at a dilution of 1:50, followed by goat Anti-Rabbit IgG-biotin and avidin peroxidase.

View more figures on thermofisher.cn

For Research Use Only. Not for use in diagnostic procedures. Not for resale without express authorization. Products are warranted to operate or perform substantially in conformance with published Product specifications in effect at the time of sale, as set forth in the Production documentation, specifications and/or accompanying package inserts ("Documentation,"), No claim of subspiced to normal, proper and intended usage. This warranty is provided herein is valid only when used by properly trained individuals. Unless otherwise stated in the Documentation, this warranty is imited to one year from date of shipment when the Product is subjected to normal, proper and intended usage. This warranty does not extend to anyone other than the Buyer. Any model or sample furnished to Buyer is merely illustrative of the general pend quality of goods and does not represent that any Product will conform to such model or sample. NO OTHER WARRANTIES, EXPRESS OR IMPLED, ARE GRANTED INCLUDING WITHOUT LIMITATION, IMPLIED WARRANTIES OF MERCHANTABILITY, FITNESS FOR ANY PARTICULAR PURPOSE, OR NOI INFRINGEMENT.

BUYER'S EXCLUSIVE REMEDY FOR NON-CORNORNOR PRODUCTS DURING THE WARRANTY PERFIGIO IS LIMITED, ACCEDED TO REPLAIR, REPLACE OR REFUND FOR THE NON-CONFORNING PRODUCTS, AT SELLER'S SOLE OPTION, THERE IS NO OBLICATION TO REPLAIR, REPLACE OR REFUND FOR THE NON-CONFORNING PRODUCTS, AT SELLER'S SOLE OPTION, THERE IS NO OBLICATION TO REPLAIR, REPLACE OR REFUND FOR THE NON-CONFORNING PRODUCTS, AT SELLER'S SOLE OPTION, THERE IS NO OBLICATION TO REPLAIR, REPLACE OR REFUND FOR THE NON-CONFORNING PRODUCTS, AT SELLER'S SOLE OPTION, THERE IS NO OBLICATION TO REPLAIR, REPLACE OR REFUND FOR THE NON-CONFORNING PRODUCTS. AT A MANNER FOR WHICH THEY WERE NOT DESIGNED, OR (IV) IMPROPER STORAGE AND HANDLING OF THE PRODUCTS. Unless otherwise expressly stated on the Product or in the documentation accompanying the Product, the Product is intended for research only and is not to be used for any other purpose, including without limitation, unauthorized c