

RARB Polyclonal Antibody

| Product Details | | |
|------------------------|---|--|
| Size | 100 μL | |
| Species Reactivity | Mouse | |
| Host/Isotype | Rabbit / IgG | |
| Class | Polyclonal | |
| Туре | Antibody | |
| Conjugate | Unconjugated | |
| Immunogen | A synthetic peptide corresponding to the C-terminus of the Mouse RARB/Retinoic Acid Receptor beta | |
| Form | Liquid | |
| Concentration | 1 mg/mL | |
| Purification | Protein A, Antigen affinity chromatography | |
| Storage buffer | PBS | |
| Contains | no preservative | |
| Storage conditions | Store at 4°C short term. For long term storage, store at -20°C, avoiding freeze/thaw cycles. | |
| RRID | AB_2788474 | |

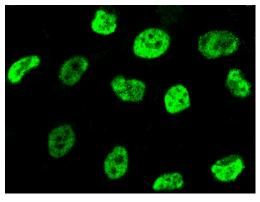
| Applications | Tested Dilution | Publications |
|---|-----------------|--------------|
| Immunohistochemistry (Paraffin) (IHC (P)) | 1:500-1:2,000 | - |
| Immunocytochemistry (ICC/IF) | 1:300-1:10,000 | - |

Product Specific Information

This product is preservative free. It is recommended to add sodium azide to avoid contamination (final concentration 0.05% -0.1%).

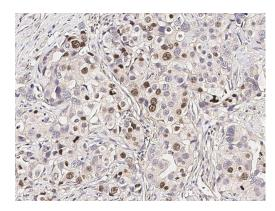
This antibody has specificity for Mouse RARB.

Product Images For RARB Polyclonal Antibody



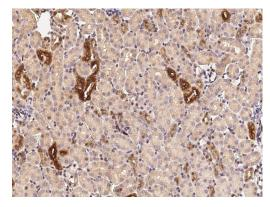
RARB Antibody (PA5-81249) in ICC/IF

Immunofluorescence staining of RARB in HeLa cells. Cells were fixed with 4% PFA, permeabilzed with 0.3% Triton X-100 in PBS, blocked with 10% serum, and incubated with RARB Polyclonal Antibody (Product # PA5-81249, 1:1,000) at 4°C overnight. Then cells were stained with the Alexa Fluor®488-conjugated Goat Anti-rabbit IgG secondary antibody (green). Positive staining was localized to nucleus



RARB Antibody (PA5-81249) in IHC (P)

Immunohistochemical staining of RARB in human breast carcinoma with RARB Polyclonal Antibody (Product # PA5-81249, 1:1,000, formalin-fixed paraffin embedded sections).



RARB Antibody (PA5-81249) in IHC (P)

Immunohistochemical staining of RARB in mouse kidney with RARB Polyclonal Antibody (Product # PA5-81249, 1:1,000, formalin-fixed paraffin embedded sections).

View more figures on thermofisher.cn

For Research Use Only, Not for use in diagnostic procedures. Not for resale without express authorization, Products are warranted to operate or perform substantially in conformance with published Product specifications in effect at the time of sale, as set forth in the Production aspecifications and/or accompanying package inserts (Documentation). No claim of suitability for use in applications regulated by FDA is made. The warranty provided herein is valid only when used by properly trained individuals. Unless otherwise stated in the Documentation, this warranty is immitted to one year from date of shipment when the Product is subjected to normal, proper and intended usage. This warranty does not extend to anyone other than the Buyer. Any model or sample furnished to Buyer is merely illustrative of the general type and quality of goods and does not represent that any Product will conform to such model or sample. NO OTHER WARRANTIES, EXPRESS OR IMPLED, ARE GRANTED INCLUDING WITHOUT LIMITATION, IMPLIED WARRANTIES OF MERCHANTABILITY, FITNESS FOR ANY PARTICULAR PURPOSE, OR NON INFRINGEMENT.

BUYER'S EXCLUSIVE EMBLEDY FOR NON-CORPORMINO PRODUCTS DURING THE WARRANTY PERFIGIO IS LIMITED. ACCEDENT OF OR REFUND FOR THE ROW-CONFORMING PRODUCTS; AT SELLER'S SOLE OPTION. THERE IS NO BUILDED ON TO REPAIR, REPLACE OR REFUND FOR THE ROW-CONFORMING PRODUCTS. AT SELLER'S SOLE OPTION. THERE IS NO BUILDED ON TO REPAIR, REPLACE OR REFUND FOR THE ROW-CONFORMING PRODUCTS IN A MANNER FOR WHICH THEY WERE NOT DESIGNED, OR (IV) IMPROPER STORAGE AND HANDLING OFTHE PRODUCTS IN A MANNER FOR WHICH THEY WERE NOT DESIGNED, OR (IV) IMPROPER STORAGE AND HANDLING OFTHE PRODUCTS. Unless otherwise expressly stated on the Product or in the documentation accompanying the Product, the Product is intended for research only and is not to be used for any other purpose, including without limitation, unauthorized commercial uses, in vitro diagnostic uses, or vivy or in vivo therapeutic uses, or vivy or in vivo therapeutic uses, or vivy or in vivo therape